



Don't Kill the Messenger (Or: I'm just sharing, not claiming to be an expert)

I started tracking auction prices out of casual interest. I formalized much of the work when I was briefly part of the AOBA Long Range Planning Committee a few years back.

After I attended more auctions, the combination of looking at animals first hand and examining price data yielded what I thought was a more well-rounded perspective on whether auction pricing was really indicative of the market.

Conclusions?

- •Auction pricing is a lot like Wall Street. Perceived Market Value is as powerful as actual animal quality
- •However, there is a threshold of animal quality the animal has to meet to attain the higher price levels, after which the differences don't seem to create a huge variance
- •Average quality animals are more heavily penalized at auctions than private treaty
- •Overall assessment of sales price is irrelevant without an assessment of the animal itself
- •It only takes two bidders to create that outlier in auction pricing. Take one of those away and you have a whole different story.

And last but not least...

I wasn't willing to pay anything for some animals selling for thousands and I still couldn't afford the animals I wanted. In other words -

Value is relative.

Auction price reporting is absolute.

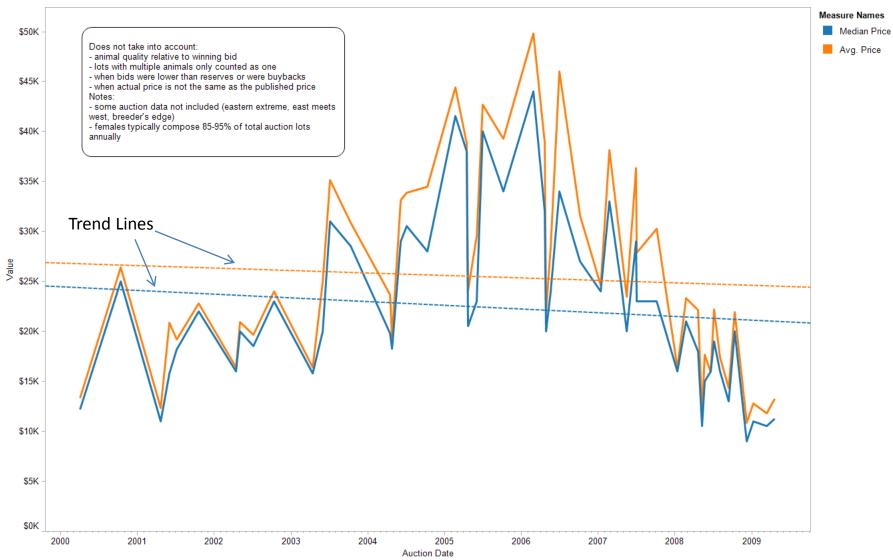


Cautionary Notes About Drawing Conclusions from Auction Pricing

- The number of animals sold at auction is a tiny percentage of the alpaca population-typically under 1% of total ARI registration
 - Females compose 85-95% of auction lots
 - ■Males compose 5-15% of auction lots
- The animals at auction are not a randomly chosen they must be submitted and accepted
- Published auction pricing may not reflect the actual price paid
- Auction pricing does not normalize for quality, number of animals in a lot, or lots that represent partial ownerships
- Other cautions are on the individual slides.



Female Huacaya Auction Price Trends-Median and Average Prices Per Auction





Female Huacaya Auction Median and Average Prices

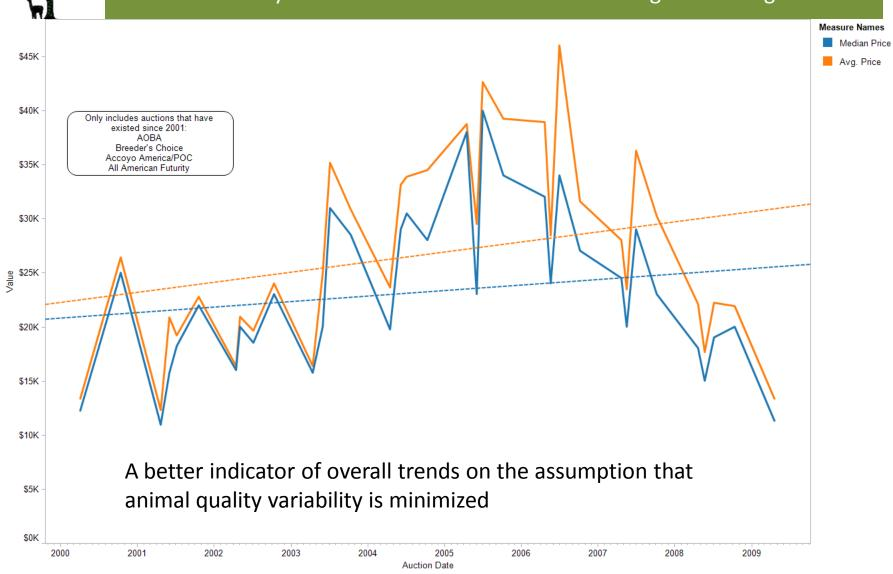
		_		_	
Auction Date	Auction	_	edian Price	Avg. Price	
02/25/2006	Snowmass	\$	44,000	\$	49,811
02/19/2005	Snowmass	\$	41,500	\$	44,389
07/02/2005	Parade of Champions	\$	40,000	\$	42,641
04/16/2005	All American Alpaca Futurity Sale	\$	38,000	\$	38,765
10/08/2005	Breeder's Choice	\$	34,000	\$	39,236
07/01/2006	Parade of Champions	\$	34,000	\$	46,024
02/24/2007	Snowmass	\$	33,000	\$	38,094
04/22/2006	All American Futurity	\$	32,000	\$	38,914
07/05/2003	Parade of Champions	\$	31,000	\$	35,141
07/03/2004	Parade of Champions	\$	30,500	\$	33,886
06/04/2004	AOBA	\$	29,000	\$	33,148
06/30/2007	Parade of Champions	\$	29,000	\$	36,297
10/11/2003	Breeder's Choice	\$	28,500	\$	30,844
10/09/2004	Breeder's Choice	\$	28,000	\$	34,486
10/07/2006	Breeders Choice	\$	27,000	\$	31,586
10/14/2000	Breeder's Choice	\$	25,000	\$	26,414
04/21/2007	All American Futurity	\$	24,500	\$	28,025
01/13/2007	America's Choice	\$	24,000	\$	24,614
05/19/2006	AOBA	\$	24,000	\$	28,434
10/12/2002	Breeder's Choice	\$	23,000	\$	24,000
07/04/2007	National Elite Auction	\$	23,000	\$	27,881
06/03/2005	AOBA	\$	23,000	\$	29,489
10/06/2007	Breeder's Choice	\$	23,000	\$	30,264
10/20/2001	Breeder's Choice	\$	22,000	\$	22,776
02/23/2008	Snowmass	\$	21,000	\$	23,283
04/23/2005	MaPaca Jubilee	\$	20,500	\$	24,056
05/03/2002	AOBA	\$	20,000	\$	20,897
10/11/2008	Breeders Choice	\$	20,000	\$	21,903
04/29/2006	MaPaca	\$	20,000	\$	21,947
05/18/2007	AOBA	\$	20,000	\$	23,453
05/30/2003	AOBA	\$	20,000	\$	24,926
04/17/2004	All American Futurity	\$	19,750	\$	23,654
07/05/2008	Parade of Champions	\$	19,000	\$	22,200
07/06/2002	Accoyo America Sale	\$	18,500	\$	19,636
04/24/2004	MaPaca Jubilee	\$	18,250	\$	19,423
07/07/2001	Accoyo America Sale	\$	18,200	\$	19,207
04/19/2008	All American Alpaca Futurity Sale	\$	18,000	\$	22,087
06/20/2008	Prestige Auction	\$	16,000	\$	15,891
01/12/2008	America's Choice Alpaca Sale	\$	16,000	\$	16,311
04/13/2002	All American Alpaca Futurity Sale	\$	16,000	\$	16,387
08/02/2008	National Elite	\$	16,000	\$	17,387
04/13/2003	All American Alpaca Futurity Sale	\$	15,750	\$	16,359

Auction Date	Auction	Median Price		Avg. Price
06/01/2001	AOBA	\$	15,750	\$ 20,841
05/23/2008	AOBA	\$	15,000	\$ 17,667
09/13/2008	Extreme Progeny	\$	13,000	\$ 14,337
04/01/2000	All American Alpaca Futurity Sale	\$	12,200	\$ 13,307
04/18/2009	All American Alpaca Futurity Sale	\$	11,250	\$ 13,261
01/09/2009	America's Choice Alpaca Sale	\$	11,000	\$ 12,766
04/21/2001	All American Alpaca Futurity Sale	\$	10,950	\$ 12,308
05/09/2008	National Alpaca Sweepstakes	\$	10,500	\$ 11,792
03/14/2009	Best of the Midwest Alpaca Sale	\$	10,500	\$ 11,776
12/06/2008	Belleauwood Auction	\$	9,000	\$ 10,824

- •Sorted in order of Median price, highest to lowest
- •Does not include all auctions since 2000- limited by published pricing

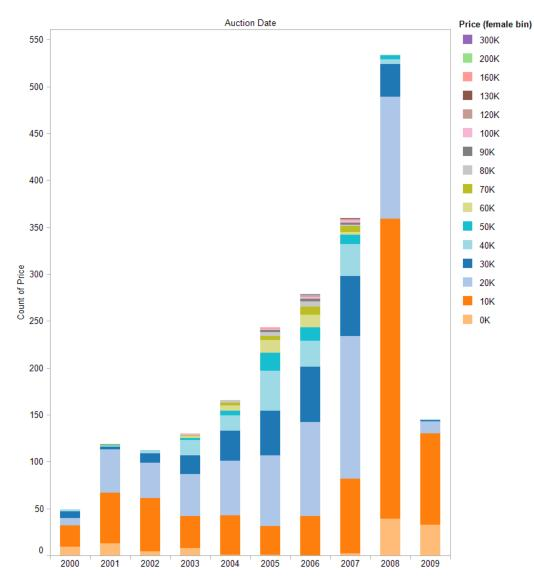


Female Huacaya Auction Price Trends Isolated to Longest Running Sales





Female Huacaya Auction Prices by Sale Price Tiers



The dominant price tier:

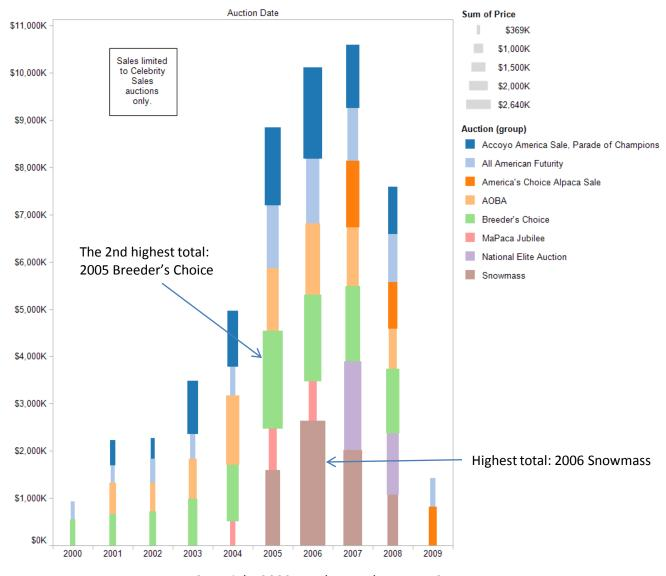
2000 - 2002: \$10-\$20K

2003 - 2007: \$20-\$30K

2008 - 2009 YTD: \$10-\$20K



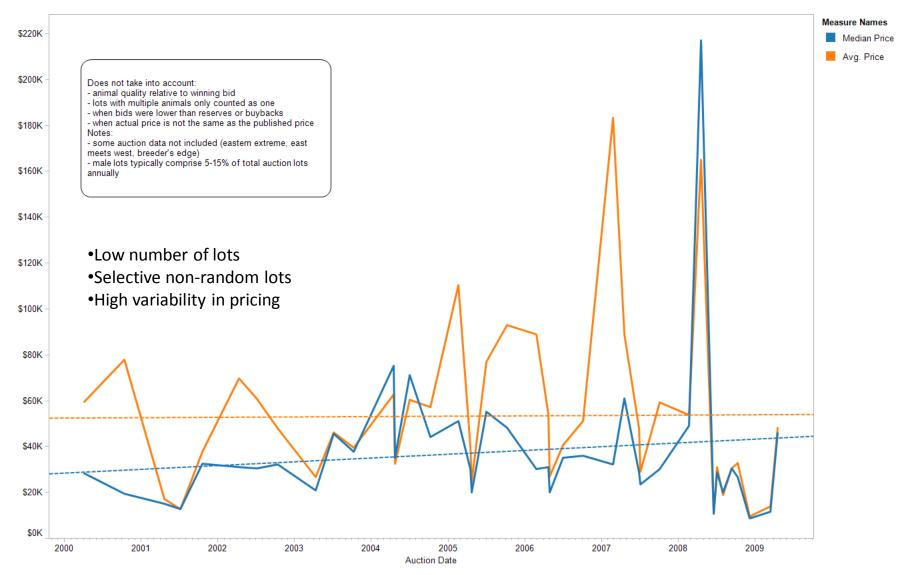
Females Huacaya Auctions – Auction Total Sales Comparison (Isolated to Celebrity Sales for Continuity)



Copyright 2009 Trueheart Alpacas, LLC



Male Huacaya Auction Price Trends: Median and Average Prices Per Auction





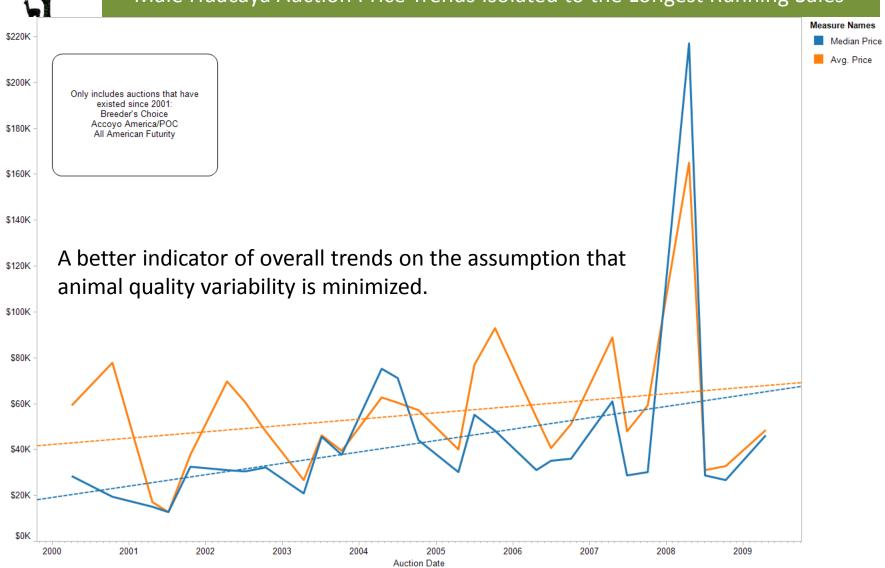
Male Huacaya Auction Median and Average Prices

Auction Date	Auction	M	edian Price	Avg. Price	
04/19/2008	All American Alpaca Futurity Sale	\$	217,000	\$	165,000
04/17/2004	All American Futurity	\$	75,000	\$	62,667
07/03/2004	Parade of Champions	\$	71,000	\$	60,268
04/21/2007	All American Futurity	\$	61,000	\$	88,750
07/02/2005	Parade of Champions	\$	55,000	\$	77,000
02/19/2005	Snowmass	\$	51,000	\$	110,308
02/23/2008	Snowmass	\$	49,000	\$	53,667
10/08/2005	Breeder's Choice	\$	48,000	\$	92,933
04/18/2009	All American Alpaca Futurity Sale	\$	46,000	\$	48,500
07/05/2003	Parade of Champions	\$	45,500	\$	46,143
10/09/2004	Breeder's Choice	\$	44,000	\$	57,000
10/11/2003	Breeder's Choice	\$	37,500	\$	39,333
10/07/2006	Breeders Choice	\$	36,000	\$	51,071
04/24/2004	MaPaca Jubilee	\$	35,000	\$	32,300
07/01/2006	Parade of Champions	\$	35,000	\$	40,467
10/20/2001	Breeder's Choice	\$	32,500	\$	37,750
10/12/2002	Breeder's Choice	\$	32,000	\$	47,833
02/24/2007	Snowmass	\$	32,000	\$	183,167
04/13/2002	All American Alpaca Futurity Sale	\$	31,000	\$	69,667
04/22/2006	All American Futurity	\$	31,000	\$	54,000
09/13/2008	Extreme Progeny	\$	30,500	\$	30,500
07/06/2002	Accoyo America Sale	\$	30,500	\$	60,625
10/06/2007	Breeder's Choice	\$	30,000	\$	59,214
04/16/2005	All American Alpaca Futurity Sale	\$	30,000	\$	40,000
02/25/2006	Snowmass	\$	30,000	\$	88,882
07/05/2008	Parade of Champions	\$	28,500	\$	31,056
06/30/2007	Parade of Champions	\$	28,500	\$	47,875
04/01/2000	All American Alpaca Futurity Sale	\$	28,250	\$	59,125
10/11/2008	Breeders Choice	\$	26,500	\$	32,813
07/04/2007	National Elite Auction	\$	23,500	\$	29,000
04/13/2003	All American Alpaca Futurity Sale	\$	20,750	\$	26,625
08/02/2008	National Elite	\$	20,000	\$	18,667
04/29/2006	MaPaca	\$	20,000	\$	26,857
04/23/2005	MaPaca Jubilee	\$	20,000	\$	24,571
10/14/2000	Breeder's Choice	\$	19,200	\$	77,640
04/21/2001	All American Alpaca Futurity Sale	\$	15,000	\$	17,000
07/07/2001	Accoyo America Sale	\$	12,600	\$	12,600
03/14/2009	Best of the Midwest Alpaca Sale	\$	11,500	\$	13,667
06/20/2008	Prestige Auction	\$	10,500	\$	10,500
12/06/2008	Belleauwood Auction	\$	8,500	\$	9,583

- •Sorted in order of Median price, highest to lowest
- •Does not include all auctions since 2000- limited by published pricing

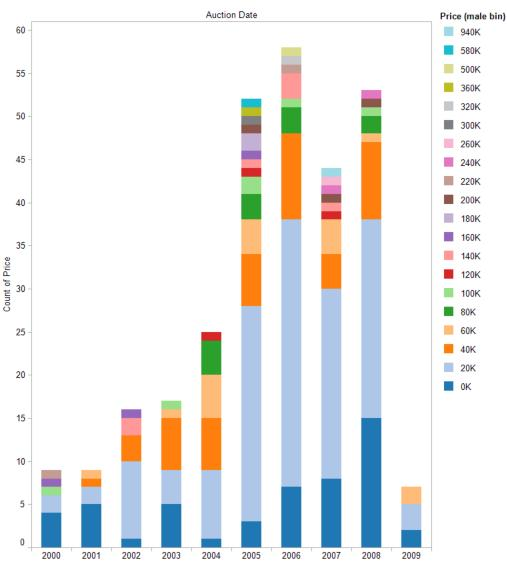


Male Huacaya Auction Price Trends Isolated to the Longest Running Sales





Male Huacaya Auction Prices by Sale Price Tiers



The dominant price tier:

2000 - 2001: \$0-\$20K

2002: \$20-\$40K

2003: \$40-\$60K

2004 - 2009 YTD: \$20-\$40K



Male Huacaya Auctions – Auction Total Sales Comparison (Isolated to Celebrity Sales for Continuity)

